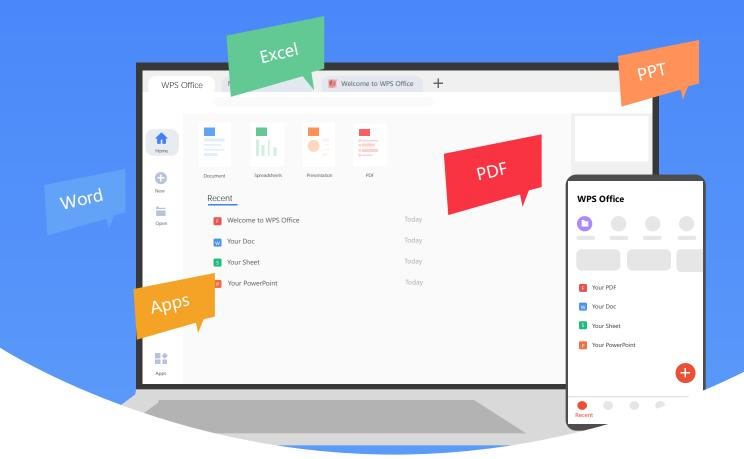
Welcome to WPS Office



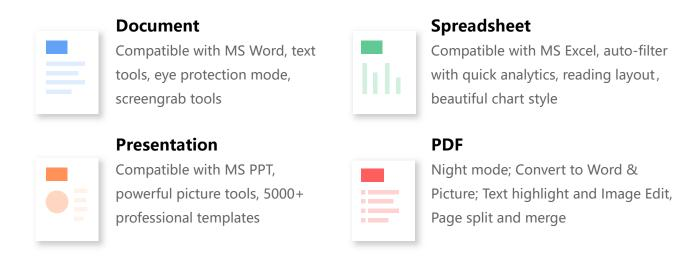
Get started with WPS Office for PC

- 1. Easily view all popular file types
- 2. Start your work from templates or blank docs
- 3. Powerful tools help you automate your work
- 4. Share with anyone, any device

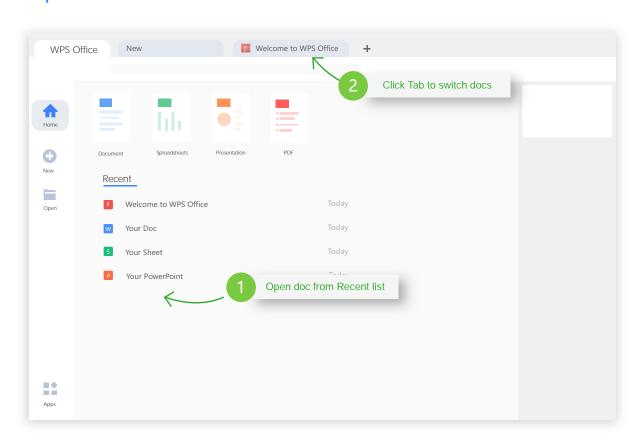
1 Easily view all popular file types

View and manage Documents, Spreadsheets, PDFs, and Presentations within the same window thanks to the innovative tab-based user interface. Eye protection mode and Mobile view make reading an extremely comfortable experience

1.1 Fully compatible with Microsoft Office



1.2 Open document from Recent





1.3 To enable the eye protection mode or mobile view

On Windows PC



When browsing a document through WPS office, click the eye-like icon at the bottom of the document

On Android



Perfect support for Landscape/Multi-window, Mobile View and Night Mode makes reading more comfortable

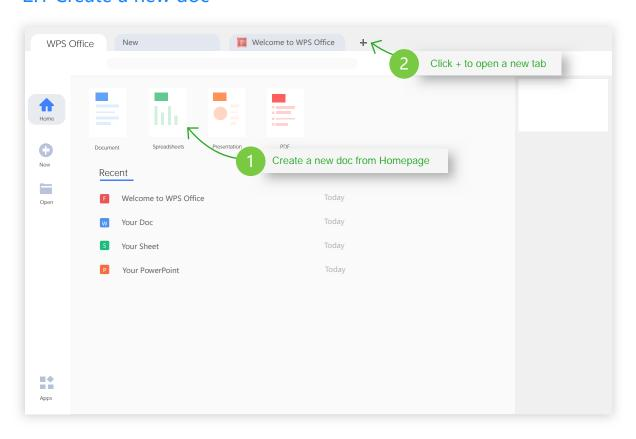
Get WPS Office for Android √



2 Start your work from templates or blank docs

WPS Office provides an easy way to create documents from professionally designed templates. Whether it's a to-do list, resume, or business presentation, you can use templates for inspiration.

2.1 Create a new doc



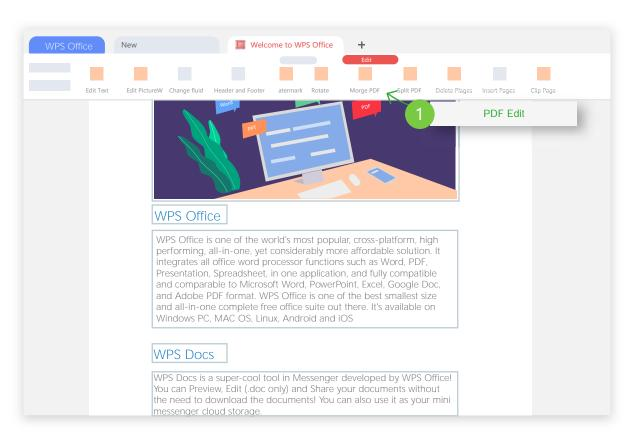
Fully compatible with Microsoft Office's document formats and usage habits




3 Powerful tools help you automate your work

WPS Office's PDF editor provides all the tools needed to create and edit the PDFs, convert PDFs to Microsoft Office Word format, comment on or sign PDFs, and so much more.

3.1 PDF editor



3.2 WPS Tools & Mini Apps

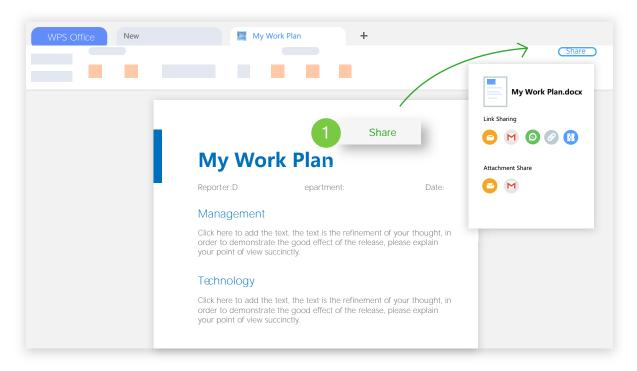


All tools can pin to WPS Home page from Apps center

4 Share with anyone, any device

WPS Cloud brings your files together, allowing you to seamlessly access them from your PC, Mac, Android, iOS and Web. Quickly share your work as a link or a copy

4.1 Quickly share your work as a link or a copy



FREE to Download and join thousands of users who trusted us.

